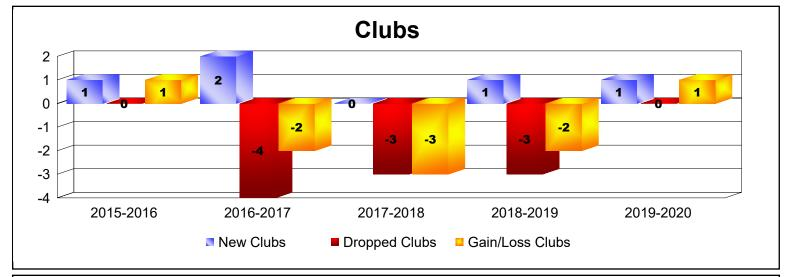
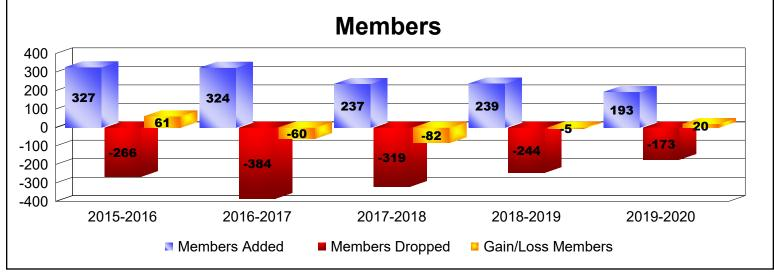
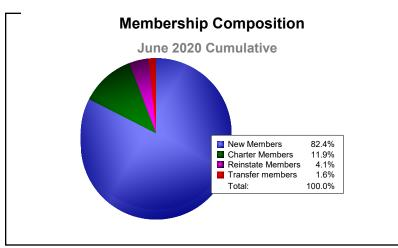
District 2 S1

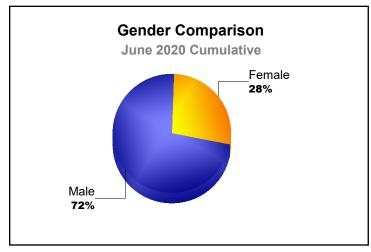
As of June 2020 Cumulative

Year	New Clubs	Dropped Clubs	Gain/ Loss Clubs	New Members	Charter Members	Reinstate Members	Transfer Members	Total Member Added	Total Members Dropped	Gain/ Loss Members
2015-2016	1	0	1	244	59	17	7	327	-266	61
2016-2017	2	-4	-2	216	81	14	13	324	-384	-60
2017-2018	0	-3	-3	193	20	8	16	237	-319	-82
2018-2019	1	-3	-2	172	54	4	9	239	-244	-5
2019-2020	1	0	1	159	23	8	3	193	-173	20
Average	1	-2	-1	197	47	10	10	264	-277	-13









MBR0065 Page 1 of 1 7/7/2020 3:39:11AM